

SC Annual School Report Card Summary

Bethel Elementary GREENVILLE COUNTY

Grades: K-5 Enrollment: 933

Principal: Brenda D. Byrd

Superintendent: Mr. Burke Royster Board Chair: Mr. Chuck Saylors

PERFORMANCE

Comprehensive detail, including definitions of ratings, performance criteria, and explanations of status, is available on www.edc.sc.gov and www.edc.sc.gov and school district websites. Printed versions are available from school districts upon request.

| www.eoc.sc.gov as well as school and school district websites. Printed versions are available from school districts apon request. | | | | | | |
|---|-----------------|----------------------|--------------------------------|-----------------|---|---------------------------------|
| YEAR | ABSOLUTE RATING | GROWTH RATING | PALMETTO GOLD AND SILVER AWARD | | ESEA/FEDERAL ACCOUNTABILITY RATING SYSTEM | |
| | | | General Performance | Closing the Gap | ESEA Grade | Accountability Indicator |
| 2014 | Excellent | Excellent | TBD | TBD | Α | N/A |
| 2013 | Excellent | Excellent | GOLD | SILVER | Α | N/A |
| 2012 | Excellent | Excellent | GOLD | N/A | Α | N/A |

ABSOLUTE RATINGS OF ELEMENTARY SCHOOLS WITH STUDENTS LIKE OURS*

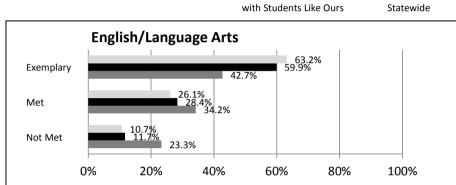
Elementary Schools

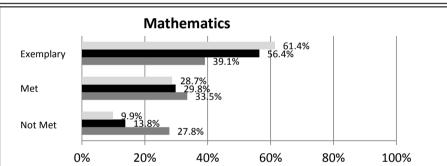
| EXCELLENT | GOOD | AVERAGE | BELOW AVERAGE | AT-RISK |
|-----------|------|---------|---------------|---------|
| 31 | 2 | 0 | 0 | 0 |

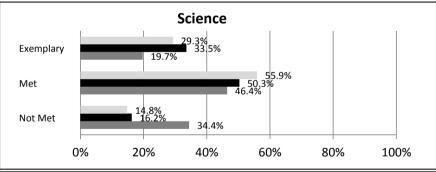
Elem Schools

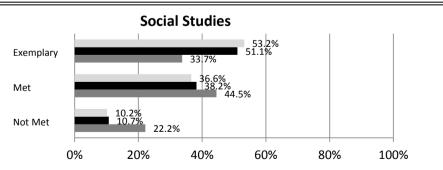
SC PASS PERFORMANCE

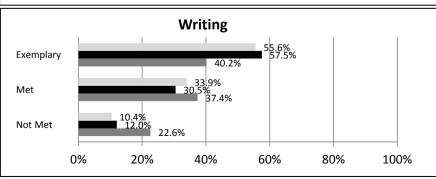
Our School





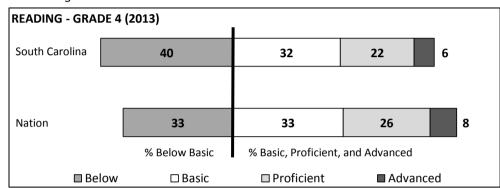








NAEP*

*Performance reported for SC and nation, data not available at school level. Percentages at NAEP Achievement Levels.







SC PERFORMANCE VISION

By 2020 all students will graduate with the knowledge and skills necessary to compete successfully in the global economy, participate in a democratic society and contribute positively as members of families and communities.

Abbreviations Key

^{*} Ratings are calculated with data available by 04/27/2015. Schools with Students Like Ours are Elementary Schools with Poverty Indices of no more than 5% above or below the index for this school.

Bethel Elementary GREENVILLE COUNTY SCHOOL PROFILE

| | Our School | Change from Last Year | Elementary Schools with Students Like Ours | Median Elementary Schools |
|--|------------|-----------------------|---|---------------------------------|
| Students (n = 933) | | | | |
| Retention rate | 1.1% | Up from 0.9% | 0.7% | 1.0% |
| Attendance rate | 97.3% | Up from 97.1% | 97.1% | 96.5% |
| Served by gifted and talented program | 14.1% | Down from 17.2% | 12.4% | 7.3% |
| With disabilities | 11.3% | Up from 9.2% | 10.8% | 12.5% |
| Older than usual for grade | 1.3% | Up from 1.1% | 1.2% | 1.8% |
| Out-of-school suspensions or expulsions for violent and/or criminal offenses | 0.0% | No change | 0.0% | 0.0% |
| Teachers (n = 52) | | | | |
| Teachers with advanced degrees | 73.1% | Up from 70.4% | 64.5% | 62.3% |
| Continuing contract teachers | 94.2% | Up from 83.3% | 88.6% | 81.2% |
| Teachers returning from previous year | 88.5% | Up from 87.8% | 91.3% | 88.4% |
| Teacher attendance rate | 94.6% | Down from 94.9% | 95.4% | 95.3% |
| Average teacher salary* | \$50,645 | Up 3.6% | \$49,326 | \$47,902 |
| Classes not taught by highly qualified teachers | 0.6% | Up from 0.0% | 0.0% | 0.0% |
| Professional development days/teacher | 13.7 days | Up from 13.1 days | 11.3 days | 10.9 days |
| School | | | | |
| Principal's years at school | 8.0 | Up from 7.0 | 4.0 | 4.0 |
| Student-teacher ratio in core subjects | 23.1 to 1 | Up from 20.4 to 1 | 20.1 to 1 | 19.9 to 1 |
| Prime instructional time | 90.6% | Down from 91.2% | 90.8% | 90.7% |
| Opportunities in the arts | Good | No change | Good | Good |
| SACS accreditation | Yes | No change | Yes | Yes |
| Parents attending conferences | 99.7% | Down from 100.0% | 100.0% | 100.0% |
| Character development program | Excellent | No change | Excellent | Excellent |
| Dollars spent per pupil** | \$6,457 | Up 15.1% | \$7,263 | \$7,680 |
| Percent of expenditures for instruction** | 70.5% | Up from 69.0% | 66.9% | 66.8% |
| Percent of expenditures for teacher salaries** | 69.6% | Up from 68.0% | 66.5% | 66.0% |
| ESEA composite index score | 95.3 | Down from 97.3 | 96.5 | 85.7 |

^{*} Length of contract = 185+ days.

EVALUATION RESULTS

| | Teachers | Students* | Parents* |
|--|----------|-----------|----------|
| Number of surveys returned | 57 | 115 | 78 |
| Percent satisfied with learning environment | 100.0% | 92.2% | 93.5% |
| Percent satisfied with social and physical environment | 98.2% | 93.0% | 93.5% |
| Percent satisfied with school-home relations | 98.3% | 95.7% | 78.0% |

^{*}Only students at the highest elementary school grade level at this school and their parents were included.

Comprehensive detail, including definitions of ratings, performance criteria, and explanations of status, is available on www.ed.sc.gov and www.eoc.sc.gov as well as school and school district websites.

Printed versions are available from school districts upon request.

REPORT OF PRINCIPAL AND SCHOOL IMPROVEMENT COUNCIL

Bethel Elementary is an award winning school with a history of academic excellence. In recent years, Bethel has received awards for Palmetto's Finest, Palmetto Gold, Red Carpet, and the Greenville County Elementary Healthy School of the Year. The faculty, staff, and community provide an annual update to our school portfolio to guide our direction for the future and to comply with accreditation requirements. Our school goals focus on academic achievement, professional development, and community relations. Specific strategies are developed to support the attainment of each goal.

Our PTA actively supports our school through fundraising and volunteer efforts. Parents have a wide range of opportunities to be involved in their child's education. The active involvement of the school's PTA helps provide integral programs that benefit all children at Bethel. Our PTA sponsors special activities such as the carnival, Boosterthon, school dances, and book fairs.

Technology integration is an important aspect of the elementary curriculum at Bethel. Teachers and students utilize technology on a daily basis while teaching and learning. Our school is equipped with four computer labs. Classrooms contain Promethean interactive white boards to maximize our students' level of engagement during instruction. Our students utilize Compass Learning, a web based computer program that provides individualized instruction and practice for students at school and home. The addition of wireless capability schoolwide will allow increased opportunities for technology integration in the classrooms.

Our school implements the principles of Continuous Quality Improvement. Teachers utilize quality tools in their classrooms to enhance the learning process. Students take ownership of their learning and use data notebooks to track their progress. We enjoy celebrating the successes attained by our students!

Brenda D. Byrd, Principal

Michele Frazier, SIC Chairperson

^{**}Prior year audited financial data available.